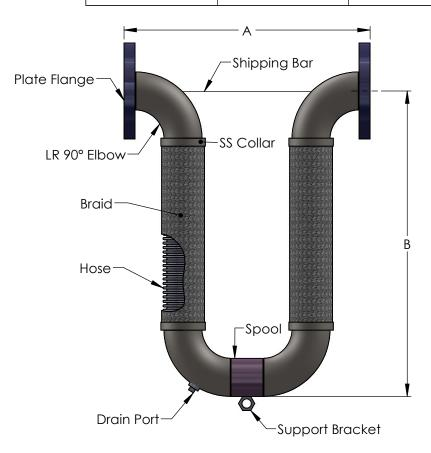


| Hose | Braid | End Fitting | Fitting Material | |
|---------|---------------|-------------------|------------------|--|
| 321\$\$ | 1-LAYER 304SS | 150# Plate Flange | Sch40 CS | |



| QTY. | PIPE SIZE NPS | MODEL | AXIAL MOVEMENT | A (IN) | B (IN) | WORKING PRESSURE (PSIG) | SPRING FORCE LBS* | NOTES |
|------|------------------|--------|-------------------|-----------|-----------|-------------------------------|----------------------|-------|
| | 2" | EUF1.5 | ± 1-1/2" | 12-1/2 | 17-1/2 | 516 | 78 | |
| | 2-1/2" | EUF1.5 | ± 1-1/2" | 15-1/2 | 20-1/2 | 387 | 83 | |
| | 3" | EUF1.5 | ± 1-1/2" | 18-1/2 | 22-3/4 | 316 | 90 | |
| | 4" | EUF1.5 | ± 1-1/2" | 24-1/2 | 27-1/4 | 232 | 120 | |
| | 5" | EUF1.5 | ± 1-1/2" | 30-1/2 | 31-1/2 | 191 | 186 | |
| | 6" | EUF1.5 | ± 1-1/2" | 36-1/2 | 36 | 165 | 202 | |
| | 8" | EUF1.5 | ± 1-1/2" | 48-1/2 | 43-3/4 | 234 | 260 | |
| | 10" | EUF1.5 | ± 1-1/2" | 60-1/2 | 52-1/2 | 230 | 383 | |
| | 12" | EUF1.5 | ± 1-1/2" | 72-1/2 | 60-3/4 | 161 | 390 | |

SPRING FORCE:

*These values reflect the total force required to move the U-Loop its full rated movement for 150 PSI @ 70°F. All dimensions are in inches.

NOTES:

There is no "standard" hanging orientation for loops as illustrated. Up, down, sideways; these are all acceptable. If steam is the media for the application, loops should be double braided regardless the working pressure. The orientation for steam loops should be considered in such a way to avoid condensate build up. Shipping bars are included with all loops.

NSF 372 - LEAD FREE: The wetted surface of this product contacted by water contains less than one quarter of one percent (0.25%) of lead by weight. Material complies with state codes and standards where applicable, requiring reduced lead content.

U-Loops 2" and larger installed in any orientation other than hanging down MUST have the return supported. (See installation instructions.)

ENGINEERED FLEXIBLE PRODUCTS, INC.

Connections when Motion Matters

Date: 4/27/2020 5331 Quam Ave NE St. Michael, MN 55376 Phone: 763-201-2151 Fax: 763-201-2134 Email: sales@engineeredflex.com

Customer:

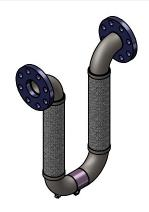
Project:

Style:

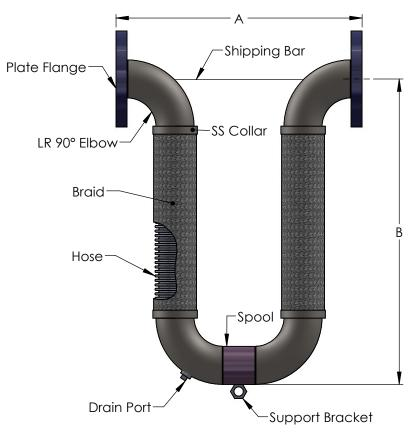
SS U-Loop w/ 150# Plate Flanges

scale: None DRAWING NUMBER:

EUF1.5



| Hose | Braid | End Fitting | Fitting Material | |
|---------|---------------|-------------------|------------------|--|
| 321\$\$ | 1-LAYER 304SS | 150# Plate Flange | Sch40 CS | |



| QTY. | PIPE SIZE NPS | MODEL | AXIAL MOVEMENT | A (IN) | B (IN) | WORKING PRESSURE (PSIG) | SPRING FORCE LBS* | NOTES |
|------|------------------|-------|-------------------|-----------|-----------|-------------------------------|----------------------|-------|
| | 2" | EUF4 | ± 4" | 13-1/2 | 22-3/4 | 516 | 78 | |
| | 2-1/2" | EUF4 | ± 4" | 15-1/2 | 26-1/2 | 387 | 83 | |
| | 3" | EUF4 | ± 4" | 18-1/2 | 29 | 316 | 90 | |
| | 4" | EUF4 | ± 4" | 24-1/2 | 34-1/4 | 232 | 120 | |
| | 5" | EUF4 | ± 4" | 30-1/2 | 39-1/4 | 191 | 186 | |
| | 6" | EUF4 | ± 4" | 36-1/2 | 44-1/4 | 165 | 202 | |
| | 8" | EUF4 | ± 4" | 48-1/2 | 52-1/4 | 234 | 260 | |
| | 10" | EUF4 | ± 4" | 60-1/2 | 62 | 230 | 383 | |
| | 12" | EUF4 | ± 4" | 72-1/2 | 71-1/4 | 161 | 390 | |

SPRING FORCE:

*These values reflect the total force required to move the U-Loop its full rated movement for 150 PSI @ 70°F. All dimensions are in inches.

NOTES:

There is no "standard" hanging orientation for loops as illustrated. Up, down, sideways; these are all acceptable. If steam is the media for the application, loops should be double braided regardless the working pressure. The orientation for steam loops should be considered in such a way to avoid condensate build up. Shipping bars are included with all loops.

NSF 372 - LEAD FREE: The wetted surface of this product contacted by water contains less than one quarter of one percent (0.25%) of lead by weight. Material complies with state codes and standards where applicable, requiring reduced lead content.

U-Loops 2" and larger installed in any orientation other than hanging down MUST have the return supported. (See installation instructions.)

REV. DRAWN BY: CL

S331 G
St. Mich
Phone
Fax: 7

Connections when Motion Matters

Fax: 7

Email: sales@

5331 Quam Ave NE St. Michael, MN 55376 Phone: 763-201-2151 Fax: 763-201-2134 Email: sales@engineeredflex.com

Date: 4/27/2020

Customer:

Project:

Style:

SS U-Loop w/ 150# Plate Flanges

scale: None DRAWING NUMBER:

EUF4